Immigration and the Displacement of Incumbent Households

Zeno AdamsUniversity of St.Gallen

Kristian Blickle Federal Reserve Bank of New York

ASSA 2019 Annual Meeting

January 5, 2019

The views expressed in this presentation are those of the authors and don't necessarily reflect the position of the Federal Reserve Bank of New York or the Federal Reserve System.

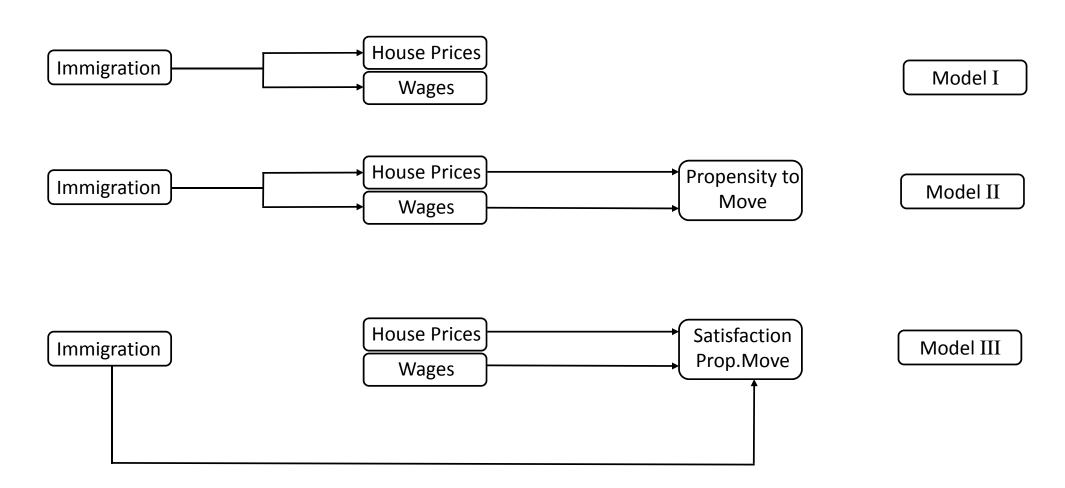
Switzerland: small country with high immigration

• **Population:** 8,200,000 (28 % foreign)

• Immigration: highest rate of immigration in Europe

• Heterogeneity: war refugees from former Yugoslavia, doctors from Germany

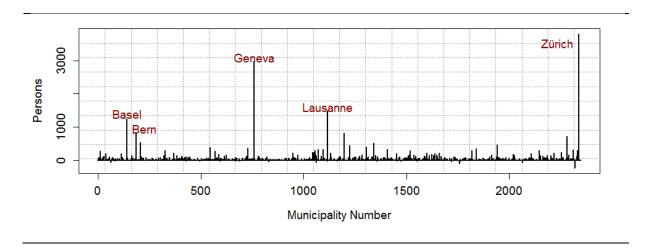
Objectives of the paper



Panel A: Immigration by Country of Origin (in '000 persons)

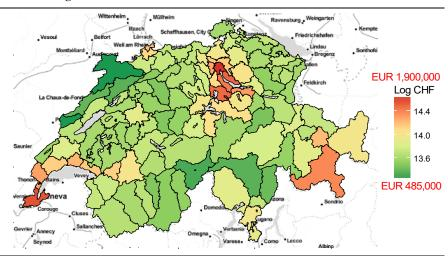
	Immigration	Emigration	Net Immigration	% of Swiss Population
Austria	178	166	12	0.2
Former Yugo.	772	583	189	3.1
France	405	342	63	1
Germany	1052	841	211	3.4
Italy	658	672	-14	-0.2
Portugal	877	801	76	1.2
Spain	197	238	-41	-0.7
Turkey	163	139	24	0.4
United Kingdom	169	145	24	0.4
United States	117	104	13	0.2
Rest of World	1,809	1,449	360	5.9
Total	6,397	5,480	917	14.9

Panel B: Average Net Immigration by Municipality (1992–2013)

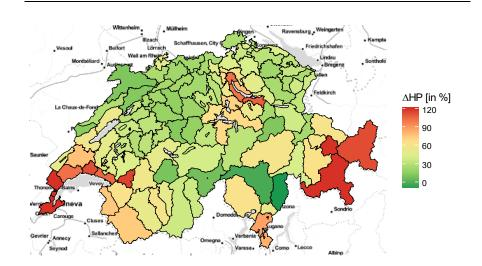


- Exogenous "Past-Settlement" immigration (Card, 2001)
- Our Measure of Immigration: Exogenous Net immigration relative to local Swiss population

Panel A: Log House Prices in 2013



Panel B: House Price Growth Rates (1992–2013)





$$log(HP_t^r) = \rho(W_N \otimes I_T)log(HP_t^r) + \alpha_1 OECD_t^r + \alpha_2 RoW_t^r + \alpha_3' \cdot controls + \epsilon_t^r$$

Table 4: Immigration, House Prices, and Wages (Aggregate Level Effects)

Dependent Variable	Log House Prices		Log Wages	
	Panel IV	FESAR	Panel IV	FESAR
Spatial Lag	-	0.73***	_	0.86***
Net Immigration West and OECD	3.31***	2.13***	3.47***	2.27***
Net Immigration RoW	-1.27***	-0.70***	-1.49*	-0.52
Vacancy Rate	-3.07***	-1.31***	-	-
MS Region Fixed Effects	YES	YES	YES	YES
Year Fixed Effects	YES	YES	YES	YES
Observations	2,332	2,332	2,332	2,332
Adj.R-Squared	0.92	0.96	0.97	0.99

Aggregate municipality level effects:

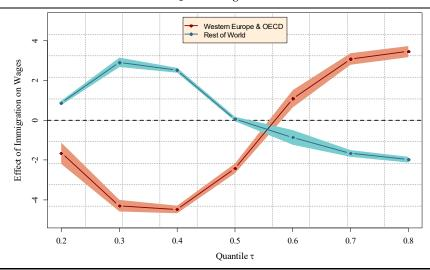



Individual household level effects:

Panel A: Individual Household Level IV Estimates

	Tenants	Owners
Net Immigration West and OECD	0.92	-1.27
Net Immigration RoW	-0.94	0.61
Household Fixed Effects	Yes	Yes
Time-Varying Household Controls	Yes	Yes
Observations	25,415	21,786
Adj.R-Squared	0.80	0.79

Panel B: Individual Household Level IV Quantile Regression Effects











House prices have a large impact on displacement...

Panel B: One Standard Deviation Increase in Rents (CHF 2,249) and House Prices (CHF 172,306)

_	Tenants		Owners	
Log(Rents) or Log(Prices)	-0.53	-0.53	-0.13	-0.14
Interaction: HH. Intends to move	-	0.42	-	0.47

Wages have a large impact on displacement...

Panel B: One Standard Deviation Increase in Wages (CHF 56,861)

	Tenants		Owners	
Log(Wage)	0.60	0.35	_	_
Interaction: HH. Intends to move	_	1.68	_	0.95



$$Move_{i,t+1}^{Owner} = \beta_1 H P_t^r + \beta_2 H P_t^r \cdot D_{it} + \beta_3 D_{it} + \beta_4' \cdot controls + \epsilon_{it} \quad \text{For Owners}$$

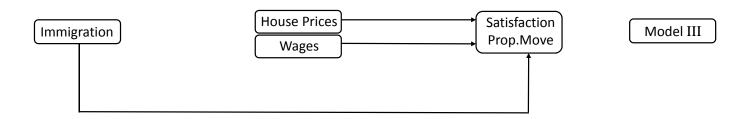
$$Move_{i,t+1}^{Tenant} = \beta_1 Rent_t^r + \beta_2 Rent_t^r \cdot D_{it} + \beta_3 D_{it} + \beta_4' \cdot controls + \epsilon_{it} \quad \text{For Tenants}$$

Table 1: The House Price Channel of Displacement

	Tenants	Owners
Log(Prices) or Log(Rents)	2.13 ·-0.059*	2.13·-0.021*
Interaction: Intents to Move	2.13 ·0.050*	2.13 ·0.047*
Household FE	Yes	Yes
Time-Varying Household Controls	Yes	Yes
N	20,347	17,285

Not important transmission channels



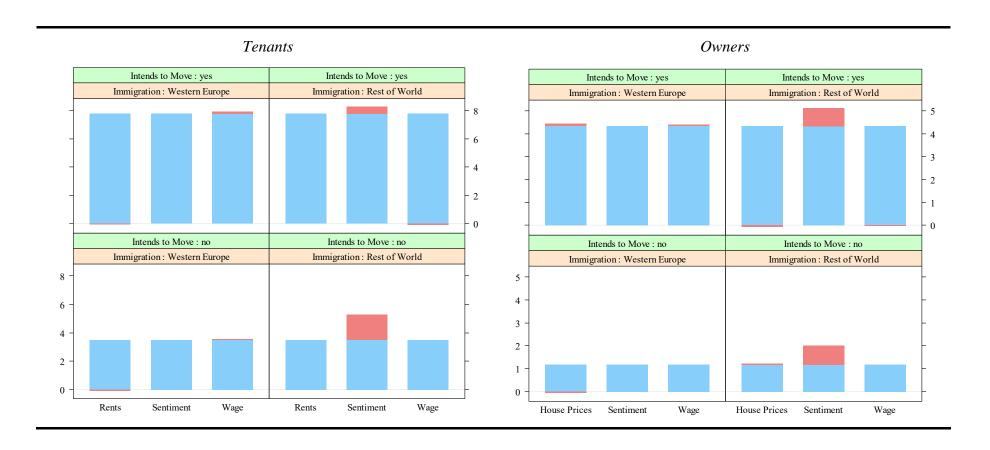


$$Move_{i,t+1}^{Owner/Tenant} = \beta_1 OECD_{3yr}^r + \beta_2 RoW_{3yr}^r + \beta_3' \cdot controls + \epsilon_{it}$$

Table 2: The Sentiment Channel of Displacement

	Tenant	Owner
Immigration OECD	0.74	0.57
Immigration RoW	1.28^{**}	0.60^{*}
Household Fixed-Effects	YES	YES
Time-Varying Household Controls	YES	YES
N	20,101	19,309
Adj.R-Squared	0.39	0.28

Summary of Displacement Channels

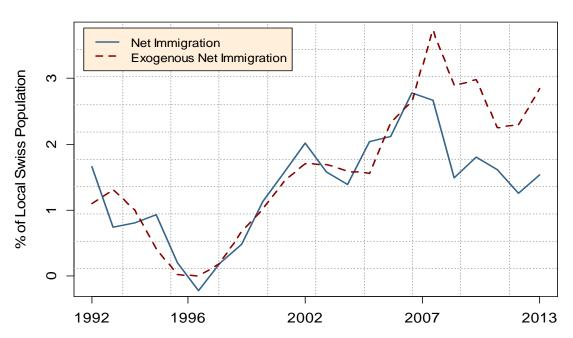


Conclusion

- Heterogeneity in Immigration affects on house prices and wages
- House prices and wages have economically large effects on relocation probability
- House prices and wages are not important transmission channels of immigration
- Instead, immigration effects displacement directly

Appendix





Appendix

The Propensity to Complain

