What Have We Learned about Incarceration and Race? Lessons from 30 years of Research

Samuel L. Myers, Jr. University of Minnesota

Preliminary Draft: Do Not Cite without Author's Permission

January 1, 2016

A paper prepared for the LERA/ASSA panel, "Mass Incarceration of African Americans and Its Economic Consequences," January 4, 2016, San Francisco, California. I am grateful for the support of the Henry Cohen Lecture Series of the Milano School of International Affairs, Management, and Urban Policy, Center for New York City Affairs, and Tishman Environment and Design Center, The New School and the comments and feedback from lecture participants. Able research assistance was provided by Blanca Monter and Mariana Urbina of the University of Minnesota.

Introduction

America's prisons disproportionately house African American males. Incarceration has become almost a norm for the experience of many blacks. One common explanation for the high concentration of black males in prisons and jails is the rise of drug use and drug sales – particularly of low-priced crack cocaine – in the 1980s. This explanation proffered by Fryer, et al. ¹ and in the popular media undermines an alternative causal explanation for the rise of black incarceration explored in a series of co-authored books and articles over the past 30 years by Myers that argue that there are clear labor market equilibrating effects of black male incarceration and that explicit discrimination in the criminal justice system explains some if not most of the racial disparity in incarceration.² The discrimination comes in the form of discrimination in stops and frisks, in arrests, in bail setting and release while pending trial, in conviction rates and guilty pleas, in sentence lengths and ultimately in time served. The main distinction between the conventional wisdom – that blacks disproportionately sell and use drugs and therefore are disproportionately arrested and convicted – and the alternative view that racial disparities in incarceration serves a functional purpose in labor markets is a distinction between behavioral explanations for the rise in incarceration vs. structural explanations.

This paper reviews the stylized facts about black incarceration rates from 1970 to the present and explores the variety of explanations for the growth in black imprisonment. Two specific empirical tests are conducted in this review. One is a test of the hypothesis that there is an efficiency justification for the racial differential in imprisonment. Using decades-old federal prison data I show the existence of substantial racial discrimination in sentencing that cannot be attributable to racial differences in anticipated recidivism rates. A second test examines the hypothesis that the rise in racial disparities in incarceration is due to increases in arrests for drugs. Surprisingly and quite contrary to popular opinion, I find that increased arrests for drugs had a larger impact on white arrests than on black arrests.

The paper then summarizes some of the consequences of the huge racial disparity in incarceration and suggests implications for future research.

-

¹ Roland G. Fryer, Paul S. Heaton, Steven D. Levitt, Kevin M. Murphy. <u>Measuring Crack Cocaine and Its Impact</u>. Economic Inquiry. 2013;51(3):1651-1681.

² Darity, William and Samuel L. Myers, Jr. Persistent Disparity: Race & Economic Inequality in the U.S. Since 1945. Northampton, MA: Edward Elgar Publishing, October 1998. Darity, William and Samuel Myers Jr. 2000. "The Impact of Labor Market Prospects on Incarceration Rates". In Prosperity form All? The Economic Boom and African Americans: The Economics Boom and African Americans, Cherry, Robert and William M. Rodgers, III. page 283. Darity, William, Samuel Myers Jr. William J. Sabol, and Emmett Carson. The Black Underclass: Critical Essays on Race and Unwantedness. New York: Garland Press, 1994. Myers, Jr., Samuel and William J. Sabol, 1987."Business Cycles and Racial Disparities in Punishment," Contemporary Policy Issues 5(October 1987): 46–58. Myers, Jr., Samuel and William J. Sabol, 1987."Unemployment and Racial Differences in Imprisonment," The Review of Black Political Economy 16(1-2)(Summer-Fall 1987):189-209.

Stylized Facts about Black Incarceration Rates, 1970s to Present

Incarceration rates in the United States are the second highest in the world.³ Figure 1 shows that incarceration in the USA is higher than it is in Cuba, Russia, Thailand and many smaller countries like Panama. Only the tiny island nation of Seychelles has a higher incarceration rate. There is a distinct racial dimension to this high rate of incarceration. Black incarceration rates are six to seven times that of whites. ⁴ It has not always been so. Prior to emancipation, prisons in America were largely white. Racial disparities in imprisonment date to post-reconstruction years but nonetheless were a part of a relatively sparse use of imprisonment in the United States. There were less than 200,000 persons housed in federal and state prisons in 1970. Incredibly, incarceration rose from 200,000 in the 1970s to more than 1.5 Million in 2010.⁵ Table 1 shows the dramatic increase in imprisonment from 1980 to 2000. The number more than doubled in the decade between 1980 and 1990; it more the quadrupled between 1980 and 2000. What is also apparent, though, is that the black share of those imprisoned first rose from 45.7 percent to 47 percent and then actually dropped to 46.2 percent during this period. By 2010, the black share had dropped once again to 37.9 percent. As Figure 2 reveals, the drop in the black share of those incarcerated is associated with the rise in the white incarcerations in after 2000, which I will show later to be attributable to white drug arrests.

³ Institute for Criminal Policy Research, World Prison Brief, http://www.prisonstudies.org/highest-to-lowest/prison population rate?field region taxonomy tid=All

⁴ Pew Research Center. 2013. "King's Dream Remains and Elusive Goal; Many Americans See Racial Disparities". http://www.pewsocialtrends.org/2013/08/22/chapter-3-demographic-economic-data-by-race/#incarceration

⁵ US Department of Justice, Office of Justice Programs, Bureau of Justice Statistics, "Prisoners in 2010" US Department of Justice, Office of Justice Programs, Bureau of Justice Statistics, "Prison and Prisoners in the United States, 1990" US Department of Justice, Office of Justice Programs, Bureau of Justice Statistics, "Prisoners in State and Federal Institutions on December 31 1982" US Department of Justice, Office of Justice Programs, Bureau of Justice Statistics, "Prisoners in State and Federal Institutions on December 31 1980"

Figure 1

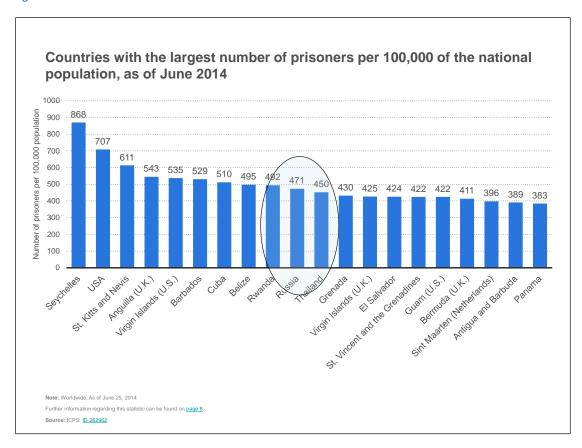
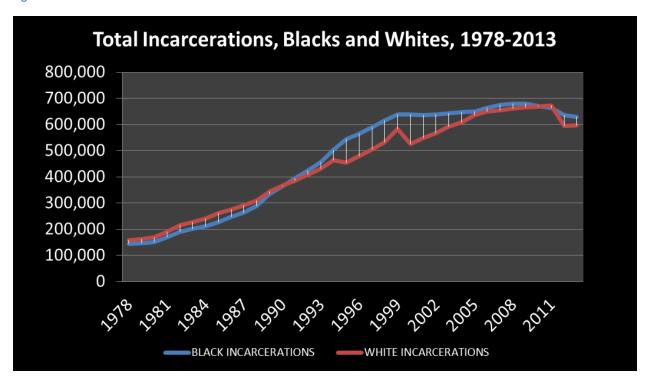


Table 1

Prisoners	under State and Federal Jurisdiction					
		Percent				
	Total Number	Black				
1974	229,721	47.0%				
1980	328,695	45.7%				
1990	774,375	47.0%				
2000*	1,321,200	46.2%				
2010*	1,550,600	37.9%				
US Department of Justice, Office of Justice Programs						
Bureau of Justice Statistics						

Figure 2



Sharp increases 1970s – 1990s; Rise in White incarcerations in 2000s

There is no dispute, however, that incarceration rose dramatically during the 1970s to the 1990s. The 1990s saw black numbers increasing above white numbers of those incarcerated until the 2000s when black numbers peaked and white numbers continued to rise. Before entertaining a model to explain these changes, we consider the long list of possible explanations offered in the literature for the substantive growth in incarceration during the period.

Catalogue of Explanations

The array of social and economic explanations for the growth in imprisonment in America can be divided into those that offer structural explanations and those that offer behavioral explanations. The structural explanations look at labor market distortions, the role of poor schools and the use of suspensions as pipelines to first the juvenile justice system and then to the adult criminal justice system. The structural explanations examine the role of segregated housing, discrimination in real estate and credit markets that can produce segregated islands of isolation and discrimination within the criminal justice system.

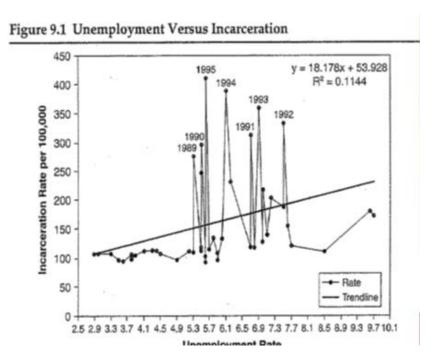
Behavioral explanations explore the role of drug sales and drug use, the rise of theft and larceny as rational alternatives to legal labor market pursuits, and the pathology of thrill-seeking and anti-authoritarianism suggesting that criminal participation is a form of social dysfunction.

Myers and Sabol have explored empirically the Rusche and Kircheimer structural thesis that prisons act as labor market equilibrating devices. When there is superfluous labor, prisons drain off unwanted

workers. When there are labor market shortages, prisons release workers into the labor pool to keep wages from rising. This hypothesis suggests a positive relationship between unemployment rates and incarceration rates, something evident in Figure 3, which plots unemployment rates against incarceration rates over the period from 1960s to the late 1990s. Although there is clearly a positive and statistically significant trend line, there are glaring deviations from the trend in the early 1990s.

Conventional behavioral explanations posit that high unemployment produces high incentives to engage in criminal activities and that high rates of criminal involvement produce high arrests rates and high incarceration rates. The difficulty of testing this hypothesis, however, is that crime rates are unobserved, imperfectly captured by offenses reported to police, and very possibly endogenous to police and law enforcement activities. Many of the major studies adopting the Becker rational choice model as a starting point use the FBI's Uniform Crime Reports and arrest data failing to account for the underreporting of crimes and/or the inaccuracy of measuring criminal activities by arrest rates.⁶

Figure 3



⁶ For more on the underreporting problem, see: Myers, Samuel L. "Why Are Crime Rates Underreported? What is the Crime Rate? Does It Really Matter?" <u>Social Science</u> Quarterly 61(1)(June 1980): 23–43.

Conventional behavioral explanations for racial disparities in incarceration look more explicitly at alleged offender decisions that result in higher rates of traffic stops, arrests, and failure to post bail, guilty pleas, longer sentences and lower probabilities of probation or parole. The point of these models is to establish whether the racial disparity is "efficient" or rationally based on the desire to minimize social costs or maximize arrests or convictions of guilty offenders.

In the case of traffic stops, Mason has provided a thorough critique of the existing models that putatively show that it is offender behavior (e.g. drug carrying) that explains the racial differences in stops. Similar critiques can be leveled against the behavioral models that predict racial differences in arrests and convictions. The central limitation of the empirical tests of these models, however, is that the available information — until recently — largely has been limited to characteristics of the offender and the offense, excluding critically important information on the arresting officer, prosecutor or judge.

Nevertheless, it is possible to use indirect methods to differentiate between the structural and behavioral explanations for the racial disparities in incarceration and to test the efficiency hypothesis.

The (in) Efficiency of Racial Disparities in Incarceration

In a largely overlooked treatise produced at the invitation of Alfred Blumstein, then the president of the American Society of Criminology, I argued against the prevailing wisdom among mainstream criminologists that the observed racial disparity in incarceration was due to racial disparities in criminal involvement. The alternative hypothesis, I argued, that the disparity was due to discrimination in sentencing, had not been properly tested. The correct test is to estimate separately equations for time served for blacks and whites and then to compute "equal treatment" values of the sentences served for blacks. If there is no difference between the actual time served and the equal treatment values, then

⁷ Mason, P. L. (2007). Driving While Black: Do Police Pass the Test? Swedish Economic Policy Review, 79-113. Retrieved from http://www.sweden.gov.se/sb/d/9983/a/97618

⁸ Myers, Samuel L. "Racial Disparities in Sentencing: Can Sentencing Reforms Reduce Discrimination in Punishment?" University of Colorado Law Review 64(3)(1993): 781–808.

there is no discrimination.⁹ The results using federal prison data showed that there are statistically significant and legally meaningful disparities in sentences served that cannot be explained by observed characteristics of offenders or characteristics of the crimes or offenses. In short, there is discrimination in sentencing.

One can take this model one step further and ask this question: what would recidivism of blacks be had they faced equal-treatment (and thus shorter) sentences? The mechanism for this change in sentencing is release on parole. Persons who are released sooner serve shorter sentences than those who are not released on parole, all other things being equal. Assuming that there is a deterrent effect of longer prison sentences, the model suggests that releasing blacks sooner may result in additional crime in a bias-free sentencing world. This is the efficiency argument, although it is an entirely empirical issue of just how much additional crime is likely to occur by ridding the parole release mechanism of racial discrimination. The results are compelling: the coefficients of the sentencing variable are small and statistically insignificant; the effect of eliminating disparities in parole release results in one extra recidivist for every 222 releases.

Are racial disparities in incarceration due to racial disparities in drug arrests?

A second claim worth investigating is the claim that racial disparities in incarceration are due to racial disparities in drug arrests. Blacks are more likely to be arrested than whites and are also much more likely to be incarcerated as Figures 4 and 5 show. But to establish a causal link between the black-white disparity in arrests and the black-white disparity in incarceration requires a bit more legwork.

This is known as the standard Blinder-Oaxaca-Duncan residual discrimination methodology. Denoting black and white by superscripts B and W, and defining the effects of Z and X on outcomes as the coefficients α , β , and γ , we have:

$$Y^{B} = \alpha^{B} + \sum \beta_{i}^{B} Z_{i}^{B} + \gamma_{i}^{B} X_{i}^{B},$$

$$Y^{W} = \alpha^{W} + \sum \beta_{i}^{W} Z_{i}^{W} + \gamma_{i}^{W} X_{i}^{W},$$

with no assumptions made about the relationship between the α 's, β 's, and γ 's for blacks and whites. We compute the following residual difference:

$$D = \hat{Y}B - Y^B$$

where

$$\hat{\mathbf{Y}}^{\mathbf{B}} = \boldsymbol{\alpha}^{\mathbf{W}} + \boldsymbol{\Sigma} \, \boldsymbol{\beta}_{i}^{\,\mathbf{W}} \boldsymbol{Z}_{i}^{\,\mathbf{B}} + \boldsymbol{\gamma}_{i}^{\,\mathbf{W}} \boldsymbol{X}_{i}^{\,\mathbf{B}}.$$

Figure 4

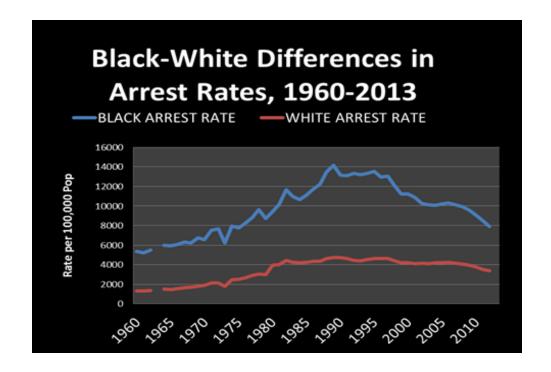
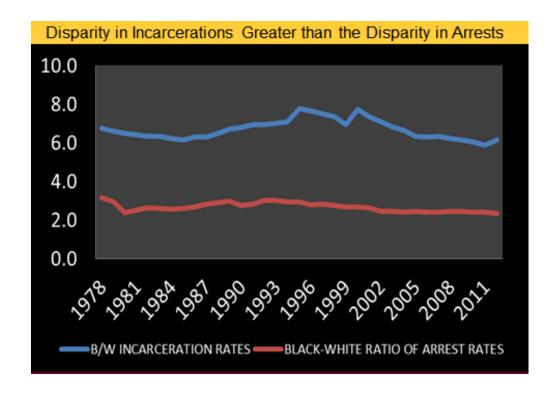
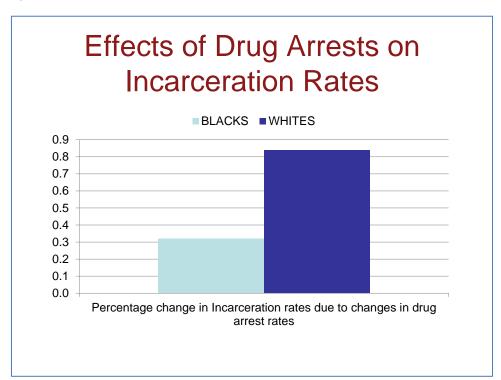


Figure 5



In the appendix, I detail a model that estimates the impacts of drug arrests on incarceration rates. This is done separately for blacks and whites for the years 1980 to 2012. A separate model estimates the effects of differences in drug arrest rates on differences in incarceration. Independent variables include: unemployment rates (by race, gender, age-group and year); arrest rates by race by type; offence rates by type, overall arrest rates, overall unemployment rates and overall drug incarceration rates. Alternative specifications include lagged and current values of these variables and determinants of incarceration rates. The main finding of the model estimation is that there are larger impacts of lagged white drug arrests on white incarceration rates than lagged black drug arrests on black incarceration rates. This finding is robust across alternative model specifications and counters the conclusion that the cause of the racial gap in incarcerations is the racial gap in drug arrests. Figure 6 reports the coefficients on the lagged drug arrest rates in the estimates of the In-incarceration rates. The interpretation of these coefficients is the percentage change in incarceration rates due to a change in drug arrest rates. The effects are larger for whites than for blacks, consistent with the finding that racial disparities in drug arrests alone are not the causal factor explaining the racial gap in incarceration.

Figure 6



One can argue about whether other factors, such as the persistent racial disparity in arrests for virtually all crimes, contribute more directly to the long-term pattern of imprisonment of blacks in America. What is not in dispute is the dire consequences for the heavy representation of black males in America's prisons and jails.

Dire Consequences

The list of unintended consequences of disproportionate imprisonment of blacks is enormous. The most widely cited consequence is political disenfranchisement. As of 2014, felons could not vote in Alabama, Arizona, Delaware, Florida, Iowa, Kentucky, Mississippi, Nevada, Tennessee, Virginia, or Wyoming. There are labor market consequences as well. Convicted felons in most states are prohibited from holding a host of occupational licenses and thus cannot hold particular jobs. In Texas, for example, convicted felons cannot be employed in work with children (childcare, education), with the elderly (home care) and cannot hold licenses as locksmiths, barbers, electricians, or pharmacists. In Minnesota, convicted felons cannot be employed as mortgage originators, insurance agents, nursing or home care assistants, audiologists, physical therapists, dentists or veterinarians.

Darity and Myers have argued, moreover, that another unintended consequence of disproportionate incarceration is destabilization of black families through the reduction of the supply of marriageable black males. ¹⁰ The increase in the share of black families headed by females lies behind the widening racial gap in family incomes in the decades between 1980 and 2000. ¹¹

Implications for the Future

What have we learned over the past 30 years about the relationship between race and incarceration? If anything, we should have learned that it was not until *white* incarceration rates soared, notably due to increased drug arrests, that economists paid much attention to the unsustainable expansion of imprisonment as a policy solution to problems of crime. Indeed, the long-term drop in crime rates that accompanied the expansion of imprisonment has often been cited as a compelling *rationale* for increased punishment via incarceration.

Still unresolved after 30 years is the explicit role that labor market disequilibrium plays in structurally promoting changes in incarceration. The weak findings about the relationship between unemployment and imprisonment in the past 30 years may well be due to the fact that the cyclical fluctuation in economic activities relevant to the pre-1990s no longer prevails. The mapping of the relationship between unemployment rates and incarceration rates during the 1990s shows significant deviations from the long-term trend.

Now that millions of inmates have completed their sentences and are returning to their communities, there is a crisis of what to do about these persons who have languished in prisons often for decades.

Page **11** of **29**

¹⁰ Darity and Myers, "The Unintended Impacts of Sentencing Guidelines on Family Structure," Report to the National Institute of Justice, November 18, 1998.

¹¹ Darity, Myers and Chung, "Racial Earnings Disparities and Family Structure," Southern Economic Journal 65(1)(July 1998): 20–41.

The policy proposals offered include: Increased training and expansion of jobs for returning exoffenders; social services and counseling to promote re-integration into communities; subsidies for hiring ex-offenders; investment in family support services; training for entrepreneurship opportunities; promotion of small business ownership; apprentices for skilled trades (e.g. electricians, plumbers, painters); and rethinking licensing restrictions. The main problem with these policy proposals is that there are other claimants for precisely these same investments: returning veterans; graduations of welfare-to-work programs; displaced blue color workers in manufacturing industries; and recent high school graduates and other youth entering the labor market. There appears to be little political support for the very investments that could remedy the problems that ex-offenders will face when they re-inter the labor market. There seems to be even less political support for investments that could remedy the problems that black ex-offenders face. In short, over the past 30 years we have created a new class of unwantedness among black males that leaves us worse off than we were when we initiated the dramatic expansion of imprisonment as an apparent solution to the problem of unwantedness and superfluous black labor.

Appendix

Determinants of racial differences in incarceration rates

Model Specification

Equation 1

$$\ln \left[\frac{I_t^B}{I_t^W} \right] = \beta_0 + \sum \beta_{it-1} \ln \left[\frac{x_{it-1}^B}{x_{it-1}^W} \right] + \sum \gamma_{it} z_{it} + \varepsilon_t$$

Equation 2

$$\ln[I_{t}^{B}] = \beta^{B}_{0} + \sum_{i} \beta_{it-1}^{B} \ln[x_{it-1}^{B}] + \sum_{i} \gamma^{B}_{it} z_{it} + \varepsilon^{B}_{t}$$

Equation 3

$$\ln[I_{t}^{W}] = \beta^{W_{0}} + \sum_{i} \beta_{it-1}^{W} \ln[x_{it-1}^{W}] + \sum_{i} \gamma^{W_{it}} z_{it} + \varepsilon^{W_{t}}$$

Where:

I = incarceration rates (by race, by year)

X = unemployment rates (by race, gender, age-group and year); arrest rates by race by type

Z = offence rates by type, overall arrest rates, overall unemployment rates and overall drug incarceration rates.

Data

Population data was obtained from Census Bureau Historical Data.

Number of violent and property crimes and violent and property crime rates was obtained from the Uniform Crime Reporting Statistic from the US Department of Justice Federal Bureau of Investigation website.

Number of arrests by race and type of crime (violent or property crime) was obtained from the ICPSR Interuniversity Consortium for Political and Social Research. Uniform Crime Reporting Program [United States]: Arrests by Age, Sex, and Race for Police Agencies in Metropolitan Statistical Areas, 1960–1997 and from the Arrest Data Analysis Tool of the Bureau of Justice Statistics.

Persons incarcerated in state and federal prisons were obtained from National Prisoner Statistics, 1978-2013 archived within Inter-university Consortium for Political and Social Research.

Total arrests for drug offenses by race was obtained from Arrest Data Analysis Tool of the Bureau of Justice Statistics.

Unemployment rates were obtained from the Bureau of Labor Statistics and the Current Population Survey. 12

¹² Data Sources

United States Census Bureau, Population Estimates

https://www.census.gov/popest/data/national/asrh/pre-1980/PE-11.html

https://www.census.gov/popest/data/historical/1980s/county.html

https://www.census.gov/popest/data/intercensal/st-co/characteristics.html https://www.census.gov/popest/data/intercensal/state/state2010.html

United States Census Bureau, Vintage 2011: National Tables

https://www.census.gov/popest/data/historical/2010s/vintage 2011/index.html

United States Census Bureau, QuickFacts United States

http://www.census.gov/quickfacts/table/PST045214/00

US Department of Justice, Federal Bureau of Investigation, Uniform Crime Reporting Statistics

http://www.bjs.gov/ucrdata/Search/Crime/State/RunCrimeStatebyState.cfm

ICPSR Inter-university Consortium for Political and Social Research. Uniform Crime Reporting Program [United States]: Arrests by Age, Sex, and Race for Police Agencies in Metropolitan Statistical Areas, 1960–1997

http://www.icpsr.umich.edu/icpsrweb/NACJD/studies/2538?paging.startRow=1&fundingAgency=United+States+Department+of+Justice.+Office+of+Justice+Programs.+Bureau+of+Justice+Statistics&keyword%5B0%5D=drug+abuse&fundingAgency%5B1%5D=United+States+Department+of+Justice.+Federal+Bureau+of+Investigation

Bureau of Justice Statistics, Arrest Data Analysis Tool

http://www.bjs.gov/index.cfm?ty=datool&surl=/arrests/index.cfm#

United States Department of Justice. Office of Justice Programs. Bureau of Justice Statistics. National Prisoner Statistics, 1978-2013. ICPSR35608-v1. Ann Arbor, MI: Inter-university Consortium for Political and Social Research [distributor], 2015-01-09. http://doi.org/10.3886/ICPSR35608.v1

United States Department of Labor. Labor Force Statistics from the Current Population Survey http://www.bls.gov/cps/#data

Sarah Flood, Miriam King, Steven Ruggles, and J. Robert Warren. *Integrated Public Use Microdata Series, Current Population Survey: Version 4.0.* [Machine-readable database]. Minneapolis: University of Minnesota, 2015.

Page **16** of **29**

(1) (2) (3) (1) (2) (3) (1) (3) (1) (2) (3) (1) (2) (3) (1) (2) (3) (1) (2) (3) (2) (4) (2) (4) (2) (4) (2) (4) (4) (4) (4) (4) (4) (4) (4) (4) (4	Appendix Table 1: OLS Estimates of Determinants of Racial I	Differences in	Incarcera	tion Rates
In(black unemployment rate)t-1		` '	` '	` '
In(black arrest rate by property crimes)t-1/ (white arrest rate by property crimes)t-1 (0.1470) In(black arrest rate by violent crimes)t-1/ (white arrest rate by violent crimes)t-1 (0.1470) In(black arrest rate by violent crimes)t-1/ (white arrest rate by violent crimes)t-1 (0.1278) Property crime rate (0.0001	In/hlo als un appular motal t 1/ white un appular motal t 1	,	incarceratio	on rate)
In(black arrest rate by property crimes)t-1/ (white arrest rate by property crimes)t-1 In(black arrest rate by violent crimes)t-1/ (white arrest rate by violent crimes)t-1 In(black arrest rate by violent crimes)t-1/ (white arrest rate by violent crimes)t-1 Property crime rate O.0001 (0.0000) Violent crime rate O.0002 (0.0001) Unemployment rate O.0004 (0.0066) Drug arrest rate O.0001 (0.0001) In(unemployment rate) O.2549**** (0.0549**** (0.0640) In(violent crime rate)t-1 O.0831 (0.0640) In(unemployment Rate)t-1 O.0831 (0.0460) In(unemployment Rate)t-1 O.0831 (0.0658) Ln(violent crime rate)t-1 O.2502**** (0.05521) Cons 1.6753*** -0.0358 (0.0631) O.2503*** (0.1734) (0.5634) (0.5971) N 32 33 33	in(black unemployment rate)t-1/ white unemployment rate)t-1			
property crimes)t-1 (0.1470) (0.1470) (0.1470) (0.1470) (0.1470) (0.1470) (0.1470) (0.1470) (0.1470) (0.1470) (0.1470) (0.1470) (0.1470) (0.1470) (0.1278) (0.1278) (0.1278) (0.1278) (0.1000) (0.0000) (0.0000) (0.0001)		(0.0708)		
In(black arrest rate by violent crimes)t-1		1.0629***		
violent crimes)t-1 0.7859*** (0.1278) Property crime rate 0.0001 (0.0000) Violent crime rate 0.0002 (0.0001) Unemployment rate -0.0084 (0.0066) Drug arrest rate 0.0001 (0.0001) In(unemployment rate) -0.1025* (0.0640) In(violent crime rate)t-1 0.2549*** (0.0509) In(drug arrest rate)t-1 0.0831 (0.0640) In(unemployment Rate)t-1 -0.0383 (0.0658) In(violent crime rate)t-1 0.2502*** (0.0558) Ln(violent crime rate)t-1 0.2502*** (0.0521) cons 1.6753*** (0.5634) (0.5978) N 32 33 33		(0.1470)		
Property crime rate 0.0001 (0.0000)	ln(black arrest rate by violent crimes)t-1/ (white arrest rate by	-		
Property crime rate 0.0001 (0.0000) Violent crime rate 0.0002 (0.0001) Unemployment rate -0.0084 (0.0066) Drug arrest rate 0.0001 (0.0001) In(unemployment rate) -0.1025* -0.0764 (0.0453) (0.0640) In(violent crime rate)t-1 0.2549*** (0.0509) In(drug arrest rate)t-1 -0.0383 (0.0460) In(unemployment Rate)t-1 -0.0383 (0.0658) Ln(violent crime rate)t-1 -0.0383 (0.0658) Ln(violent crime rate)t-1 -0.0383 (0.0521) -cons 1.6753*** -0.0358 0.0693 (0.1734) (0.5634) (0.5978) N 32 33 33	violent crimes)t-1	0.7859^{***}		
Violent crime rate		(0.1278)		
Violent crime rate	Property orime rate	0.0001		
Violent crime rate 0.0002 (0.0001) Unemployment rate -0.0084 (0.0066) Drug arrest rate 0.0001 (0.0001) In(unemployment rate) -0.1025* -0.0764 (0.0453) (0.0640) In(violent crime rate)t-1 0.2549*** (0.0509) In(drug arrest rate)t-1 0.0831 (0.0430) (0.0460) In(unemployment Rate)t-1 -0.0383 (0.0658) In(violent crime rate)t-1 0.2502*** (0.0521) cons 1.6753*** -0.0358 (0.0693 (0.1734) (0.5634) (0.5978) N 32 33 33	Property crime rate			
Unemployment rate -0.0084 (0.0066) Drug arrest rate 0.0001 (0.0001) In(unemployment rate) -0.1025* -0.0764 (0.0453) (0.0640) In(violent crime rate)t-1 0.2549*** (0.05509) In(drug arrest rate)t-1 0.0831 0.0744 (0.0430) (0.0460) In(unemployment Rate)t-1 -0.0383 (0.0658) Ln(violent crime rate)t-1 -cons 1.6753*** -0.0358 0.0693 (0.1734) (0.5634) (0.5978) N 32 33 33		(0.0000)		
Unemployment rate -0.0084 (0.0066) Drug arrest rate 0.0001 (0.0001) In(unemployment rate) -0.1025* -0.0764 (0.0453) (0.0640) In(violent crime rate)t-1 0.2549*** (0.05509) In(drug arrest rate)t-1 0.0831 0.0744 (0.0430) (0.0460) In(unemployment Rate)t-1 -0.0383 (0.0658) Ln(violent crime rate)t-1 -cons 1.6753*** -0.0358 0.0693 (0.1734) (0.5634) (0.5978) N 32 33 33	Violent crime rate	0.0002		
Drug arrest rate				
Drug arrest rate		0.0004		
Drug arrest rate 0.0001 (0.0001) ln(unemployment rate) -0.1025* -0.0764 (0.0453) (0.0640) ln(violent crime rate)t-1 0.2549*** (0.0509) ln(drug arrest rate)t-1 0.0831 0.0744 (0.0430) (0.0460) ln(unemployment Rate)t-1 -0.0383 (0.0658) Ln(violent crime rate)t-1 -0.0383 (0.0658) Ln(violent crime rate)t-1 -0.0383 (0.0658) 1.6753*** -0.0358 0.0693 (0.1734) (0.5634) (0.5978) N 32 33 33	Unemployment rate			
(0.0001) In(unemployment rate) -0.1025* -0.0764 (0.0453) (0.0640) In(violent crime rate)t-1 0.2549*** (0.0509) In(drug arrest rate)t-1 0.0831 0.0744 (0.0430) (0.0460) In(unemployment Rate)t-1 -0.0383 (0.0658) In(violent crime rate)t-1 0.2502*** (0.0521) -cons 1.6753*** -0.0358 0.0693 (0.1734) (0.5634) (0.5978) N 32 33 33 33 33 33 33		(0.0066)		
(0.0001) In(unemployment rate) -0.1025* -0.0764 (0.0453) (0.0640) In(violent crime rate)t-1 0.2549*** (0.0509) In(drug arrest rate)t-1 0.0831 0.0744 (0.0430) (0.0460) In(unemployment Rate)t-1 -0.0383 (0.0658) In(violent crime rate)t-1 0.2502*** (0.0521) -cons 1.6753*** -0.0358 0.0693 (0.1734) (0.5634) (0.5978) N 32 33 33 33 33 33 33	Drug arrest rate	0.0001		
(0.0453) (0.0640)				
(0.0453) (0.0640)			0.4005*	0.05.4
In(violent crime rate)t-1 In(drug arrest rate)t-1 In(drug arrest rate)t-1 In(unemployment Rate)t-1 In(violent crime rate)t-1	In(unemployment rate)			
(0.0509) In(drug arrest rate)t-1			(0.0453)	(0.0640)
(0.0509) In(drug arrest rate)t-1	In(violent crime rate)t-1		0.2549***	
In(drug arrest rate)t-1 In(unemployment Rate)t-1 In(violent crime rate)t-	m(violent erime rute)t 1			
(0.0430) (0.0460) ln(unemployment Rate)t-1 -0.0383 (0.0658) Ln(violent crime rate)t-1 0.2502*** (0.0521) _cons 1.6753***			, ,	
In(unemployment Rate)t-1 Ln(violent crime rate)t-1 _cons 1.6753*** -0.0358 0.0693 (0.1734) (0.5634) (0.5978) N 32 33 33	ln(drug arrest rate)t-1			
Cons 1.6753*** -0.0358 0.0693 (0.1734) (0.5634) (0.5978) N 32 33 33			(0.0430)	(0.0460)
Cons 1.6753*** -0.0358 0.0693 (0.1734) (0.5634) (0.5978) N 32 33 33	In(unemployment Rate)t-1			-0.0383
Ln(violent crime rate)t-1 _cons 1.6753*** -0.0358 0.0693 (0.1734) (0.5634) (0.5978) N 32 33 33	in(unemployment Rate)t-1			
cons				(3.3.00.0)
_cons	Ln(violent crime rate)t-1			0.2502^{***}
N (0.1734) (0.5634) (0.5978) N 32 33 33				(0.0521)
N (0.1734) (0.5634) (0.5978) N 32 33 33	cons	1 6752***	0.0259	0.0603
N 32 33 33	_cons			
	N			

Standard errors in parentheses p < 0.05, p < 0.01, p < 0.001

Appendix Table 2: OLS Estimates of Co	(1)	(2)	(3)
		lack incarceration	
ln(black unemployment rate)t-1	0.1122	······	
, ,	(0.1106)		
n(black arrest by property crimes)t-1	-1.5452***		
	(0.3153)		
Ln(black arrest by violent crimes)t-1	1.6384***		
	(0.3333)		
Black arrest rate	-0.0001		
	(0.0001)		
Black arrest by drugs	0.0006***		
	(0.0001)		
High Black unemployment rate		-0.0330	-0.0689
		(0.0491)	(0.0509)
ln(black drug arrest rate)t-1		0.7103***	0.3196**
,		(0.0758)	(0.1151)
In(offense rate)t-1		-0.6413***	
		(0.0999)	
In(offense rate before 1990)t-1			-0.0528***
			(0.0083)
_cons	7.5814***	7.5673***	5.0740***
	(1.9219)	(1.1773)	(0.8500)
N .	32	33	33
adj. R^2	0.9220	0.9086	0.9078

Standard errors in parentheses p < 0.05, p < 0.01, p < 0.001

Appendix Table 2: OLS Estimates of Coefficients in Model of White Incarceration Rates					
	(1)	(2)	(3)		
		ite incarceration	n rates)		
Ln(white unemployment rate)t-1	0.0321				
	(0.1289)				
Ln(white arrest rate by property crimes)t-1	-0.2637				
	(0.3988)				
Ln(white arrest rate by violent crimes)t-1	0.8806***				
	(0.1984)				
White arrest rate	-0.0003				
	(0.0002)				
White arrest rate by drugs	0.0024***				
Willie allest face of alags	(0.0006)				
High white unemployment rate		0.0932	0.0457		
Tingii winte unemproyment rute		(0.0596)	(0.0348)		
ln(white drug arrest rate)t-1		1.2516***	0.8401***		
((0.1726)	(0.1054)		
Ln(offense rate)t-1		0.0519			
		(0.1974)			
Ln(offense rate before 1990)t-1			-0.0283***		
			(0.0064)		
_cons	2.6195	-2.5527	0.3962		
_	(1.8665)	(2.6226)	(0.6401)		
N	32	33	33		
adj. R^2	0.9046	0.8883	0.9335		

Standard errors in parentheses p < 0.05, p < 0.01, p < 0.001

References

- Apel, Robert, Bloklanda, Arjan A.J., Nieuwbeerta, Paul and Marieke van Schellen. (2010). "The Impact of Imprisonments on Marriage and Divorce: A Risk Set Matching Approach", Journal of Quantitative Criminology, 26: 269-300
- Ayres, Ian, and Joel Waldfogel. 1994. "A Market Test for Race Discrimination in Bail Setting". Stanford Law Review 46 (5). Stanford Law Review: 987–1047. doi:10.2307/1229062.
- Ayres, Ian, and John J. Donohue. 2003. "Shooting down the "more Guns, Less Crime" Hypothesis". Stanford Law Review 55 (4). Stanford Law Review: 1193–1312. http://www.jstor.org/stable/1229603.
- Bailey, Linda. 2014. "The Glass Ceiling and Relative Arrest Rates if Blacks Compared to Whites: Review of Black Political Economy. Vol. 41 Issue 4, p411-432.
- Bailey, Linda. 2014. "The Glass Ceiling and Relative Arrest Rates if Blacks Compared to Whites: Review of Black Political Economy. Vol. 41 Issue 4, p411-432.
- Becker, Gary S. 1968. "Crime and Punishment: An Economic Approach". Journal of Political Economy 76 (2). The University of Chicago Press: 169–217. http://www.jstor.org/stable/1830482.
- Becker, Gary S... 1973. "A Theory of Marriage: Part I". Journal of Political Economy 81 (4). University of Chicago Press: 813–46. http://www.jstor.org/stable/1831130.
- Becker, Gary S... 1980. "Privacy and Malfeasance: A Comment". The Journal of Legal Studies 9 (4). [University of Chicago Press, University of Chicago Law School]: 823–26. http://www.jstor.org/stable/724184.
- Bendick, M., Jackson, C.W., & Reinoso, V.A. (1994). Measuring employment discrimination through controlled experiments. Review of Black Political Economy, 23(1), 25-49.
- Betsey, Charles L. 2005. "Income and Wealth Transfer Effects of Discrimination in Sentencing". Review of Black Political Economy. Vol. 32 Issue 3/4, p111-120.
- Betsey, Charles L. 2005. "Income and Wealth Transfer Effects of Discrimination in Sentencing". Review of Black Political Economy. Vol. 32 Issue 3/4, p111-120.
- Campbell, Frances A., Craig T. Ramey, Elizabeth Pungello, Joseph Sparling, Shari Miller- Johnson .2002. "Early childhood education: Young adult outcomes from the Abecedarian project." Applied Developmental Science. 6(1): 42-57.
- Center for the Study of Social Policy. 2012. Results-Based Public Policy Strategies for Promoting Workforce Strategies for Reintegrating Ex-Offenders
- Center for the Study of Social Policy. 2012. Results-Based Public Policy Strategies for Promoting Workforce Strategies for Reintegrating Ex-Offenders
- Charles, Kerwin Kofi and Ming Ching Luoh. 2010. "Male incarceration, the marriage market, and female outcomes." Review of Economics and Statistics. 92(3): 614-27.

- Christy Visher, Sara Debus-Sherril, and Jennifer Yahner. 2008. "Employment after Prison: A Longitudinal Study of Releasees in Three States" Urban Institute Research Brief http://www.urban.org/sites/default/files/alfresco/publication-pdfs/411778-Employment-after-Prison-A-Longitudinal-Study-of-Releasees-in-Three-States.PDF
- Clive R. Belfield, Milagros Nores, Steve Barnett and Lawrence Schweinhart. 2006. "The High/Scope Perry Preschool Program: Cost Benefit-Analysis Using Data from the Age-40 Follow-up." Journal of Human Resources. 41(1): 162-190.
- Close, B. R., & Mason, P. L. (2006). After the Traffic Stops: Officer Characteristics and Enforcement Actions. Topics in Economic Analysis & Policy, 1-x.
- Close, B. R., & Mason, P. L. (2007). Searching for efficient enforcement: officer characteristics and racially biased policing. Review of Law and Economics, 263–321.
- Cook, Philip J., and Jens Ludwig. 2002. "The Costs of Gun Violence against Children". The Future of Children 12 (2). Princeton University: 87–99. doi:10.2307/1602740.
- Cook, Philip J., and Jens Ludwig. 2003. "Fact-free Gun Policy?" University of Pennsylvania Law Review 151 (4). The University of Pennsylvania Law Review: 1329–40. doi:10.2307/3312931.
- Cook, Philip J., and Jens Ludwig. 2006. "Aiming for Evidence-based Gun Policy". Journal of Policy Analysis and Management 25 (3). Wiley: 691–735. http://www.jstor.org/stable/30162752.
- Cook, Philip J., and Jens Ludwig. 2011. "The Economist's Guide to Crime Busting". The Wilson Quarterly (1976-) 35 (1). Woodrow Wilson International Center for Scholars: 62–66. http://www.jstor.org/stable/41001071.
- Cook, Philip J., and Nataliya Khmilevska. 2005. "Cross-national Patterns in Crime Rates". Crime and Justice 33. The University of Chicago Press: 331–45. http://www.jstor.org/stable/3488339.
- Cook, Philip J... 1977. "Punishment and Crime: A Critique of Current Findings Concerning the Preventive Effects of Punishment". Law and Contemporary Problems 41 (1). Duke University School of Law: 164–204. doi:10.2307/1191234.
- Cook, Philip J... 1986. "The Demand and Supply of Criminal Opportunities". Crime and Justice 7. [University of Chicago Press, University of Chicago]: 1–27. http://www.jstor.org/stable/1147515.
- Corman, Hope, Kelly Noonan, Nancy E. Reichman, and Ofira Schwartz-Soicher. 2011. "Life Shocks and Crime: A Test of the "turning Point" Hypothesis". Demography 48 (3). Springer: 1177–1202. http://www.jstor.org/stable/41237829.
- Corman, Hope, Theodore Joyce, and Norman Lovitch. 1987. "Crime, Deterrence and the Business Cycle in New York City: A VAR Approach". The Review of Economics and Statistics 69 (4). The MIT Press: 695–700. doi:10.2307/1935965.
- Corman, Hope. Dave, Dhaval and Nancy, Reichman. 2014. Effects of Welfare Reform on Women's Crime. International Review of Law and Economics, 40, 1-14
- Cox, Robynn. 2010. "Crime, Incarceration, and Employment in Light of the Great Recession". Review of Black Political Economy 37(3/4), p283-294

- Cox, Robynn. 2010. "Crime, Incarceration, and Employment in Light of the Great Recession". Review of Black Political Economy 37(3/4), p283-294
- Cox, Robynn. 2012. "The Impact of Mass Incarceration on the Lives of African American Women". Review of Black Political Economy 39(2), p203-212
- Crutchfield, Robert, Bridges, George S. and Susan Pitchford. 1994. "Analytical and Aggregation Biases on Analyses of Imprisonment: Reconciling Discrepancies in Studies of Racial Disparity." Journal of Research in Crime and Delinquency, 31(2): 166-182.
- Crutchfield, Robert D. 2014. Get a Job: Labor Markets, Economic Opportunity and Crime. New York University Press.
- Cushing-Daniels, Brendan. 2005. "Even the Errors Discriminate: How the Spilt-Population Model of Criminal Recidivism Makes Justice Even Less Colorblind". Review of Black Political Economy 33 (1), p25-39
- Cushing-Daniels, Brendan. 2005. "Even the Errors Discriminate: How the Spilt-Population Model of Criminal Recidivism Makes Justice Even Less Colorblind". Review of Black Political Economy 33 (1), p25-39
- Darity, William A., and Patrick L. Mason. 1998. "Evidence on Discrimination in Employment: Codes of Color, Codes of Gender". The Journal of Economic Perspectives 12 (2). American Economic Association: 63–90. http://www.jstor.org/stable/2646962.
- Darity, William A., and Patrick L. Mason. 1998. "Evidence on Discrimination in Employment: Codes of Color, Codes of Gender". The Journal of Economic Perspectives 12 (2). American Economic Association: 63–90. http://www.jstor.org/stable/2646962.
- Darity, William A. 1998. "Intergroup Disparity: Economic Theory and Social Science Evidence". Southern Economic Journal 64 (4). Southern Economic Association: 806–26. doi:10.2307/1061206.
- Darity, William A. 1998. "Intergroup Disparity: Economic Theory and Social Science Evidence". Southern Economic Journal 64 (4). Southern Economic Association: 806–26. doi:10.2307/1061206.
- Darity, William and Samuel L. Myers, Jr. 1995. "Family Structure and the Marginalization of Black Men: Policy Implications," in The Decline in Marriage Among African Americans: Causes, Consequences, and Policy Implications, ed. Melinda Tucker and Claudia Mitchell Kernan (New York: Russell Sage Foundation), 263.
- Darity, William and Samuel L. Myers, Jr. "Impacts of Violent Crimes on Black Family Structure," Contemporary Policy Issues 8 (October 1990): 15–28.
- Darity, William and Samuel L. Myers, Jr. Persistent Disparity: Race & Economic Inequality in the U.S. Since 1945. Northampton, MA: Edward Elgar Publishing, October 1998.
- Darity, William and Samuel Myers Jr. 2000. "The Impact of Labor Market Prospects on Incarceration Rates". In Prosperity for All? The Economic Boom and African Americans: The Economics Boom and African Americans, Cherry, Robert and William M. Rodgers, III. Page 283.
- Darity, William, Samuel Myers Jr. William J. Sabol, and Emmett Carson. The Black Underclass: Critical Essays on Race and Unwantedness. New York: Garland Press, 1994.
- David B. Mustard. 2010. "How Do Labor Markets Affect Crime? New Evidence on an Old Puzzle" IZA Discussion Paper No. 4856.

- David B. Mustard. 2010. "How Do Labor Markets Affect Crime? New Evidence on an Old Puzzle" IZA Discussion Paper No. 4856.
- Deborah N. Archer and Kele S. Williams Making America "The Land of Second Chances: Restoring Economic Rights for Ex-Offenders." Work in Progress, To Be Published in NYU Review of Law & Social Change
- Deborah N. Archer and Kele S. Williams Making America "The Land of Second Chances: Restoring Economic Rights for Ex-Offenders." Work in Progress, To Be Published in NYU Review of Law & Social Change
- DeLisi, Matt. 2015. "Where is the Evidence for Racial Profiling?" Journal of Criminal Justice, 39, 461-462.
- Deming, David. 2009. "Early childhood intervention and life-cycle skill development: Evidence from Head Start." American Economic Journal: Applied Economics. 1(3): 111-34.
- Donohue, John J., and Justin Wolfers. 2005. "Uses and Abuses of Empirical Evidence in the Death Penalty Debate". Stanford Law Review 58 (3). Stanford Law Review: 791–845. http://www.jstor.org/stable/40040281.
- Donohue, John J., and Steven D. Levitt. 2001. "The Impact of Legalized Abortion on Crime". The Quarterly Journal of Economics 116 (2). Oxford University Press: 379–420. http://www.jstor.org/stable/2696468.
- Donohue, John J., and Steven D. Levitt. 2001. "The Impact of Race on Policing and Arrests". Journal of Law and Economics 44 (2). The University of Chicago Press: 367–94. http://www.jstor.org/stable/725826.
- Donohue, John J. 1998. "Understanding the Time Path of Crime". The Journal of Criminal Law and Criminology (1973-) 88 (4). Northwestern University School of Law: 1423–52. doi:10.2307/1144261.
- Edmark, Karin. 2005. "Unemployment and Crime: Is There a Connection?" The Scandinavian Journal of Economics 107 (2). [Wiley, Scandinavian Journal of Economics]: 353–73. http://www.jstor.org.ezp3.lib.umn.edu/stable/3441110.
- Eger, Robert. (2015). "The Policy of Enforcement: Red Light Cameras and Racial Profiling". Police Quarterly, pp. 1-17.
- Ehrlich, Isaac, and George D. Brower. 1987. "On the Issue of Causality in the Economic Model of Crime and Law Enforcement: Some Theoretical Considerations and Experimental Evidence". The American Economic Review 77 (2). American Economic Association: 99–106. http://www.jstor.org/stable/1805435.
- Ehrlich, Isaac, and Zhiqiang Liu. 1999. "Sensitivity Analyses of the Deterrence Hypothesis: Let's Keep the Econ in Econometrics". Journal of Law and Economics 42 (S1). The University of Chicago Press: 455–88. doi:10.1086/467432.
- Ehrlich, Isaac. 1975. "Deterrence: Evidence and Inference". The Yale Law Journal 85 (2). The Yale Law Journal Company, Inc.: 209–27. doi:10.2307/795413.
- Ehrlich, Isaac. 1996. "Crime, Punishment, and the Market for Offenses". The Journal of Economic Perspectives 10 (1). American Economic Association: 43–67. http://www.jstor.org/stable/2138283.
- Engelhardt, Bryan, Rocheteau, Guillaumen and Peter Rupert. (2008). "Crime and the labor market: A search model with optimal contracts" Journal of Public Economics, 92: 1876-1891

- Fagan, Jeffrey, and Richard B. Freeman. 1999. "Crime and Work". Crime and Justice 25. The University of Chicago Press: 225–90. http://www.jstor.org/stable/1147611.
- Freeman, Richard B. and William M. Rodgers III. 1999. "Area Economic Conditions and the Labor Market Outcomes of Young Men in the 1990s Expansion," NBER Working Paper 7073. http://www.nber.org/papers/w7073.pdf
- Freeman, Richard B. 1996. "Why Do so Many Young American Men Commit Crimes and What Might We Do About It?" The Journal of Economic Perspectives 10 (1). American Economic Association: 25–42. http://www.jstor.org/stable/2138282.
- Fryer Roland. "Racial Inequality in the 21st Century: The Declining Significance of Discrimination". Handbook of Labor Economics. 2010; 4 http://scholar.harvard.edu/fryer/publications/racial-inequality-21st-century-declining-significance-discrimination
- Fryer, Roland G., Devah Pager, and Jörg L. Spenkuch. 2013. "Racial Disparities in Job Finding and Offered Wages". The Journal of Law & Economics 56 (3). [University of Chicago Press, Booth School of Business, University of Chicago, University of Chicago Law School]: 633–89. doi:10.1086/673323.
- Fryer, Roland G., Paul S. Heaton, Steven D. Levitt, Kevin M. Murphy. Measuring Crack Cocaine and Its Impact. Economic Inquiry. 2013;51(3):1651-1681
- Garces, Eliana, Duncan Thomas and Janet Currie. 2002. "Longer-Term Effects of Head Start." American Economic Review. 92(4): 999-1012.
- Gould, Eric D., Weinberg, Bruce A. and David B. Mustard. 2002. "Crime Rates and Local Labor Market Opportunities in the United States: 1979-1997", The Review of Economics and Statistics, 84(1): 45-61.
- Grogger, Jeffrey and Greg Ridgeway. 2006. "Testing for racial profiling in traffic stops behind a veil of darkness." Journal of the American Statistical Association. 101(475): 878-87.
- Gyimah-Brempong, Kwabena. 2007. "Crime and Race: A Plea for New Ideas". Review of Black Political Economy 34(3/4), p173-185
- Gyimah-Brempong, Kwabena "Neighborhood Income, "Alcohol Availability and Crime Rates", Review of Black Political Economy, 33 (3), Winter 2006, 21-44.
- Hawkins, Darnell F, Samuel L. Myers, and Randolph N. Stone. Crime. Control and Social Justice: The Delicate Balance with Westport, CT, London: Greenwood Press, June 2003.
- Hyunzee Jung, Solveig Spjeldnes, and Hide Yamatani, .2010. "Recidivism and Survival Time: Racial Disparity among Jail Ex-Inmates" Social Work Research 34 (3): 181-189 doi:10.1093/swr/34.3.181
- Institute for Criminal Policy Research, World Prison Brief, http://www.prisonstudies.org/highest-to-lowest/prison_population_rate?field_region_taxonomy_tid=All
- Interim Charge on Occupational Licensing & Overcriminalization, Testimony of Marc Levin, Director Center for Effective Justice, Texas Public Policy Foundation, before the Texas House Government Reform Committee Justice (July 16, 2008)

- Kessler, Daniel, and Steven D. Levitt. 1999. "Using Sentence Enhancements to Distinguish Between Deterrence and Incapacitation". Journal of Law and Economics 42 (1). The University of Chicago Press: 343–63. http://www.jstor.org/stable/725795.
- Kling, Jeffrey R., Jens Ludwig, and Lawrence F. Katz. 2005. "Neighborhood Effects on Crime for Female and Male Youth: Evidence from a Randomized Housing Voucher Experiment". The Quarterly Journal of Economics 120 (1). Oxford University Press: 87–130. http://www.jstor.org/stable/25098732.
- Levitt, Steven D. 1996. "The Effect of Prison Population Size on Crime Rates: Evidence from Prison Overcrowding Litigation". The Quarterly Journal of Economics 111 (2). Oxford University Press: 319–51. http://www.jstor.org/stable/2946681.
- Levitt, Steven D. 1998. "Juvenile Crime and Punishment". Journal of Political Economy 106 (6). The University of Chicago Press: 1156–85. doi:10.1086/250043.
- Levitt, Steven D. 2002. "Using Electoral Cycles in Police Hiring to Estimate the Effects of Police on Crime: Reply". The American Economic Review 92 (4). American Economic Association: 1244–50. http://www.jstor.org/stable/3083312.
- Levitt, Steven D. 2004. "Understanding Why Crime Fell in the 1990s: Four Factors That Explain the Decline and Six That Do Not". The Journal of Economic Perspectives 18 (1). American Economic Association: 163–90. http://www.jstor.org/stable/3216880.
- Lochner, Lance and Enrico Moretti. 2004. "The effect of education on crime: Evidence from prison inmates, arrests, and self-reports." American Economic Review. 94(1): 155-89.
- Ludwig, Jens, and Jeffrey R. Kling. 2007. "Is Crime Contagious?" The Journal of Law & Economics 50 (3). [University of Chicago Press, Booth School of Business, University of Chicago, University of Chicago Law School]: 491–518. doi:10.1086/519807.
- Ludwig, Jens, Greg J. Duncan, and Paul Hirschfield. 2001. "Urban Poverty and Juvenile Crime: Evidence from a Randomized Housing-mobility Experiment". The Quarterly Journal of Economics 116 (2). Oxford University Press: 655–79. http://www.jstor.org/stable/2696475.
- Ludwig, Jens. 2000. "Gun Self-defense and Deterrence". Crime and Justice 27. [University of Chicago Press, University of Chicago]: 363–417. http://www.jstor.org/stable/1147667.
- MacDonald, John, Jeremy Arkes, Nancy Nicosia, and Rosalie Liccardo Pacula. 2014. "Decomposing Racial Disparities in Prison and Drug Treatment Commitments for Criminal Offenders in California". The Journal of Legal Studies 43 (1). The University of Chicago Press: 155–87. doi:10.1086/675728.
- Malveaux, Julianne. 2013. "Still Slipping: African-American Women in the Economy and in Society". Review of Black Political Economy. Mar2013, Vol. 40 Issue 1, p13-21
- Martin, Lori. 2011. "Debt to Society: Asset Poverty and Prisoner Reentry". Review of Black Political Economy. Jun2011, Vol. 38 Issue 2, p131-143
- Mason, P. L. (2007). Driving While Black: Do Police Pass the Test? Swedish Economic Policy Review, 79-113. Retrieved from http://www.sweden.gov.se/sb/d/9983/a/97618

- Massey, Douglas S. 1995. "Getting Away with Murder: Segregation and Violent Crime in Urban America" University of Pennsylvania Law Review, Vol. 143, No. 5 pp 1203-1232
- McCrary, Justin and Aaron Chafin. 2015. "Criminal Deterrence: A review of the Literature". Journal of Economic Literature (forthcoming).
- McCrary, Justin and David S. Lee. 2009. "The Deterrence Effect of Prison: Dynamic Theory and Evidence" http://eml.berkeley.edu/~jmccrary/lee_and_mccrary2009.pdf
- McCrary, Justin and Sarath Sanga. 2012. "General Equilibrium Effects of Prison on Crime: Evidence from International Comparisons". Cato Papers on Public Policy, Cato Institute: 165-193
- McCrary, Justin. 2002. "Using Electoral Cycles in Police Hiring to Estimate the Effect of Police on Crime: Comment". The American Economic Review 92 (4). American Economic Association: 1236–43. http://www.jstor.org/stable/3083311.
- McCrary, Justin. 2009. "Dynamic Perspectives on Crime", NBER.
- Minnesota State Library, http://mn.gov/lawlib/felonemployment.html
- Mustard, David B. 2001. "Racial, Ethnic, and Gender Disparities in Sentencing: Evidence from the U. S. Federal Courts". Journal of Law and Economics 44 (1). The University of Chicago Press: 285–314.
- Myers, Jr. Samuel and Chanjin Chung. 1998. "Criminal Perceptions and Violent Criminal Victimization," Contemporary Economic Policy 16(3)(July 1998): 321–333.
- Myers, Jr. Samuel. 1992. "Crime, Entrepreneurship and Labor Force Withdrawal," Contemporary Policy Issues 10(2)(April 1992): 84–97.
- Myers, Jr. Samuel. 1993. "Racial Disparities in Sentencing: Can Sentencing Reforms Reduce Discrimination in Punishment?" University of Colorado Law Review 64(3)(1993): 781–808.
- Myers, Jr., Samuel and William A. Darity, Jr. 1990. "Impacts of Violent Crimes on Black Family Structure," Contemporary Policy Issues 8 (October 1990): 15–28.
- Myers, Jr., Samuel and William J. Sabol, 1987. Business Cycles and Racial Disparities in Punishment, Contemporary Policy Issues 5(October 1987): 46–58.
- Myers, Jr., Samuel and William J. Sabol, 1987. "Unemployment and Racial Differences in Imprisonment," The Review of Black Political Economy 16(1-2)(Summer-Fall 1987):189-209.
- Myers, Jr., Samuel, 1981. Employment and Crime: An Issue of Race? Urban League Review 6(1)(Fall 1981): 9–24.
- Myers, Jr., Samuel, 1983. "Racial Differences in Post-Prison Employment," Social Science Quarterly 64(3)(September 1983): 655–669.
- Myers, Jr., Samuel, 1985. "Statistical Tests of Discrimination in Punishment," Journal of Quantitative Criminology 1(2)(June 1985): 191–218.
- Myers, Jr., Samuel, 1986. Methods of Measuring and Detecting Discrimination in Punishment, American Statistical Association Proceedings (Winter 1986): 41–50.

- Myers, Jr., Samuel, Rouse, W. Victor and Edward C. Baldwin. 1980. "Federally Subsidized Programs for Fighting Crime in Minority Communities", The Review of Black Political Economy 11(1)(Fall 1980, Winter, 1980): 133–149.
- Myers, Jr., Samuel. 1978. "The Economics of Crime in the Urban Ghetto," The Review of Black Political Economy 9(1)(Fall 1978): 43–59.
- Myers, Jr., Samuel. 1980. "The Rehabilitation Effect of Punishment," Economic Inquiry 18 (July 1980): 353–366.
- Myers, Jr., Samuel. 1980. "Why Are Crime Rates Underreported? What is the Crime Rate? Does It Really Matter?" Social Science Quarterly 61(1)(June 1980): 23–43.
- Myers, Jr., Samuel. 1980. Black-White Differentials in Crime Rates, The Review of Black Political Economy 10(2) (Winter 1980): 133–152.
- Myers, Jr., Samuel. 1982. "Crime in Urban Areas: New Evidence and Results," Journal of Urban Economics 11(1982): 148–158.
- Myers, Samuel L. 1981. "The Economics of Bail Jumping". The Journal of Legal Studies 10 (2). The University of Chicago Press: 381–96. http://www.jstor.org/stable/723985.
- Myers, Samuel L. 1983. "Estimating the Economic Model of Crime: Employment versus Punishment Effects". The Quarterly Journal of Economics 98 (1). Oxford University Press: 157–66. http://www.jstor.org/stable/1885572.
- Myers, Samuel L. 1984. "Do Better Wages Reduce Crime? A Research Note". American Journal of Economics and Sociology 43 (2). American Journal of Economics and Sociology, Inc.: 191–95. http://www.jstor.org/stable/3486732.
- Myers, Samuel L. 1984. "Race and Punishment: Directions for Economic Research". The American Economic Review 74 (2). American Economic Association: 288–92. http://www.jstor.org/stable/1816371.
- Myers, Samuel L. 2002. "Analysis of Race as Policy Analysis". Journal of Policy Analysis and Management 21 (2). Wiley: 169–90. http://www.jstor.org/stable/3325630.
- Nicosia, Nancy, MacDonald, John and Jeremy Arkes. 2013. "Disparities in Criminal Court Referrals to Drug Treatment and Prison for Minority Men". American Journal of Public Health, 103(6): 77-84
- Oreopoulos, Philip (2004) "Estimating average and local average treatment effects of education when compulsory schooling laws really matter." American Economic Review. 96(1): 152-75.
- Pager, D., Western, B., & Bonikowski, B. (2009). Discrimination in a low-wage labor market: A field experiment. American Sociological Review, 74(5), 777-799.
- Persico, Nicola "Racial profiling? Detecting bias using statistical evidence." Annual Review of Economics.
- Pew Research Center. 2013. "King's Dream Remains and Elusive Goal; Many Americans See Racial Disparities". http://www.pewsocialtrends.org/2013/08/22/chapter-3-demographic-economic-data-by-race/#incarceration

- Phillips, Llad, and Harold L. Votey. 1972. "An Economic Analysis of the Deterrent Effect of Law Enforcement on Criminal Activity". The Journal of Criminal Law, Criminology, and Police Science 63 (3). Northwestern University School of Law: 330–42. doi:10.2307/1142056.
- Phillips, Llad, and Harold L. Votey. 1984. "Black Women, Economic Disadvantage, and Incentives to Crime". The American Economic Review 74 (2). American Economic Association: 293–97. http://www.jstor.org/stable/1816372.
- Phillips, Llad, and Harold L. Votey. 1987. "Women's Changing Involvement with Crime: A Labor Force Participation Perspective". Eastern Economic Journal 13 (3). Palgrave Macmillan Journals: 233–42. http://www.jstor.org/stable/40325136.
- Phillips, Llad, Harold L. Votey, and Darold Maxwell. 1972. "Crime, Youth, and the Labor Market". Journal of Political Economy 80 (3). The University of Chicago Press: 491–504. http://www.jstor.org/stable/1830563.
- Phillips, Llad, Harold L. Votey, and Darold Maxwell. 1972. "Crime, Youth, and the Labor Market". Journal of Political Economy 80 (3). The University of Chicago Press: 491–504. http://www.jstor.org/stable/1830563.
- Phillips, Llad. 1981. "The Criminal Justice System: Its Technology and Inefficiencies". The Journal of Legal Studies 10 (2). The University of Chicago Press: 363–80. http://www.jstor.org/stable/723984.
- Raphael, Steven, and Rudolf Winter-Ebmer. 2001. "Identifying the Effect of Unemployment on Crime". Journal of Law and Economics 44 (1). The University of Chicago Press: 259–83. http://www.jstor.org.ezp3.lib.umn.edu/stable/725653.
- Sawhill, Isabel and Joanna Venator. 2015. "Is There a Shortage of Marriageable Men?" Center on Children and Families at Brookings, CCF Brief #56.
- Scott H. Decker, Ph.D., Cassia Spohn, Ph.D., Natalie R. Ortiz, M.S., Eric Hedberg, Ph.D. 2014. "Criminal Stigma, Race, Gender and Employment: An Expanded Assessment of the Consequences of Imprisonment for Employment". U.S. Department of Justice, Award Number: 2010-MU-MU-0004 https://www.ncjrs.gov/pdffiles1/nij/grants/244756.pdf
- The Council of State Governments Justice Center, the Public Policy Research Institute, Texas A&M University.

 Breaking Schools' Rules: A Statewide Study of How School Discipline Relates to Students' Success and Juvenile Justice Involvement.
- US Department of Justice, Office of Justice Programs, Bureau of Justice Statistics, "Prison and Prisoners in the United States, 1990" (hard copy)
- US Department of Justice, Office of Justice Programs, Bureau of Justice Statistics, "Prisoners in 2010"
- US Department of Justice, Office of Justice Programs, Bureau of Justice Statistics, "Prisoners in State and Federal Institutions on December 31 1980" (hard copy)
- US Department of Justice, Office of Justice Programs, Bureau of Justice Statistics, "Prisoners in State and Federal Institutions on December 31 1982" (hard copy)

- Waldfogel, J. (1994). Does conviction have a persistent effect on income and employment? International Review of Law and Economics, 14(1), 103-119.
- Waldfogel, Jane, Craigie, Terry-Ann and Jeanne Brooks-Gunn. (2010). "Fragile Families and Child Wellbeing." 20(2): 87-112.
- Western, B. (2002). The impact of incarceration on wage growth. American Sociological Review, 67(4), 526-546.